15. Stainless Steel Glass Supports

with round tube



System TOP 4540 T

For self-service buffets

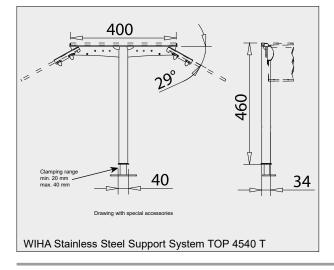




WIHA TOP 4540 T

Name of the item	ArtNo.	Glass shelf		Sneeze guard					
		Glass length	Angle	Glass length	Angle				
Support left/right	4070	+17 mm	90°	-9 mm	90°				
Central support - 180°	4071	-1 mm	90°	-9 mm	90°				
Mounting plate (support)	4060								
]							
Retainer set, sneeze guard	4063]							
Retainer set, side panel	4079								

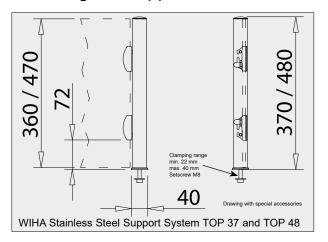
The glass length is based on the centre distance (drilling distance) of the supports. Changing the glass length should be considered for each support on a case-by-case basis. Note: Drill diameter for mounting plate = 32 mm.




Suitable lighting covers are on page 381.

System TOP 37 and TOP 48

Vertical glass support with screw fastening





The glass length is based on the centre distance (drilling distance) of the supports. Changing the glass length should be considered for each support on a case-by-case basis.

Note: Drill diameter for mounting screw = 10 mm, the mounting hole is to be moved 4 mm forward compared to the centre of the support.

WIHA TOP 37

Name of the item	ArtNo.	Glass panel					
		Shortening	Angle				
Support left/right, height 370 mm	3841	-20,5 mm	90°				
Central support, height 370 mm	3842	-20,5 mm	90°				
Corner support 90°, height 370 mm	3847	-20,5 mm	90°				
Retainer set, glass panel (4 pieces)	2480						

WIHA TOP 48

Name of the item	ArtNo.	Glass panel	
		Shortening	Angle
Support left/right, height 480 mm	3843	-20,5 mm	90°
Central support, height 480 mm	3844	-20,5 mm	90°
Corner support 90°, height 480 mm	3848	-20,5 mm	90°
Retainer set, glass panel (4 pieces)	2480		